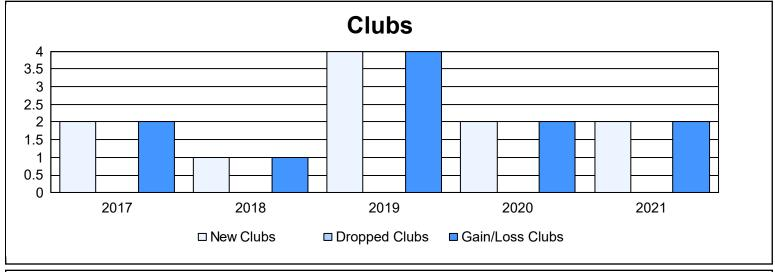
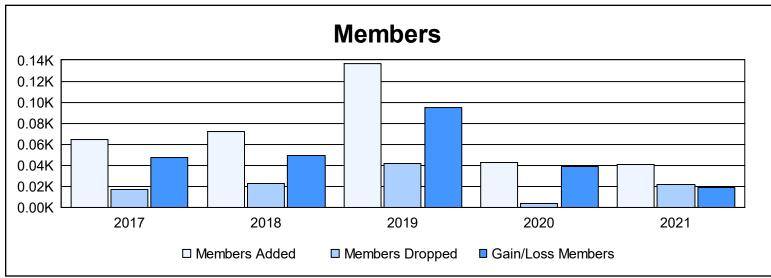
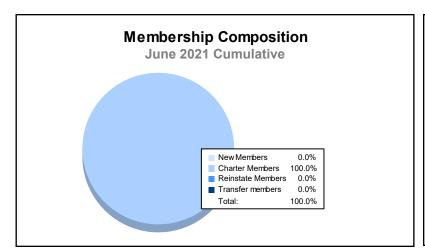
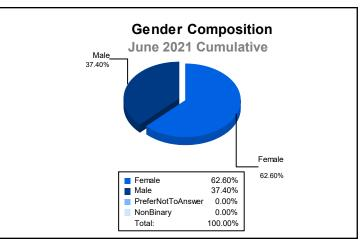
District 134 As of June 2021 Cumulative

Year	New Clubs	Dropped Clubs	Gain/ Loss Clubs	New Members	Charter Members	Reinstate Members	Transfer Members	Total Member Added	Total Members Dropped	Gain/ Loss Members
2016-2017	2	0	2	24	40	0	0	64	17	47
2017-2018	1	0	1	48	24	0	0	72	23	49
2018-2019	4	0	4	45	91	1	0	137	42	95
2019-2020	2	0	2	1	42	0	0	43	4	39
2020-2021	2	0	2	0	41	0	0	41	22	19
Average	2	0	2	24	48	0	0	71	22	50









MBR0065 Page 2 of 2 5/10/2022 2:55:40AM